



# **Bracket CCC Class VI**



Article no 0401270

Orlaco Products - PO Box 193 - 3770 AD Barneveld - The Netherlands
Phone: +31 (0) 342 404 555 - Fax: +31 (0) 342 404 556 - E-mail: info@orlaco.nl - Internet: www.orlaco.com

## **Technical Specifications**

## **Bracket CCC Class VI**

Article number

General The bracket is suitable to mount a

compact camera on the front of the

Material ABS with glass fibre


Weight 0,12 kg **Operating temperature** -40°C to +85°C.

Cover The cover can be painted in the colour

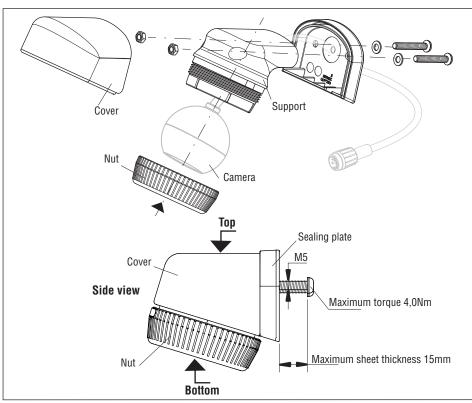
of the cabin.

**Mounting material** Bolts, washers and nuts included.

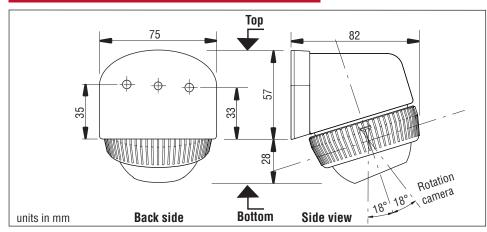
Camera not included



## Installation



## **Dimensions**



All data subject to change without notice. All dimensions are for commercial purpose only. The camera/display systems from Orlaco comply with the latest CE, ADR, EMC and mirror-directive regulations. All products are manufactured in accordance with the ISO 9001 quality management system, ISO 14001 environmental management systems and all Ex products with the IECEx scheme and ATEX directives

#### Demounting the nut on the Class VI Bracket. Figure 1

The lock behind the groove fixes the nut to the Support of the Class VI Bracket for front view camera.

#### Figure 2

To demount the nut: Place your fingers 90 degrees from the lock groove.

#### Figure 3

Then press and turn.

